INDICATOR TUBE

Cold cathode sign indicator tube.

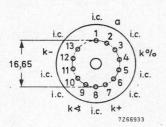
The use of a separate amber filter (i.e. blue absorbing) is recommended.

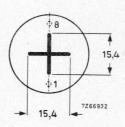
QUICK REFERENCE DATA		
Sign height	15	mm
Signs	≯ %+-	
Supply voltage	min. 170	V
Anode current	2	mA

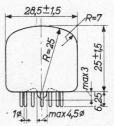
DIMENSIONS AND CONNECTIONS

Base: B13B

Dimensions in mm







CHARACTERISTICS, OPERATING CONDITIONS, AND LIMITING VALUES

These are essentially the same as those of type ZM1020.

